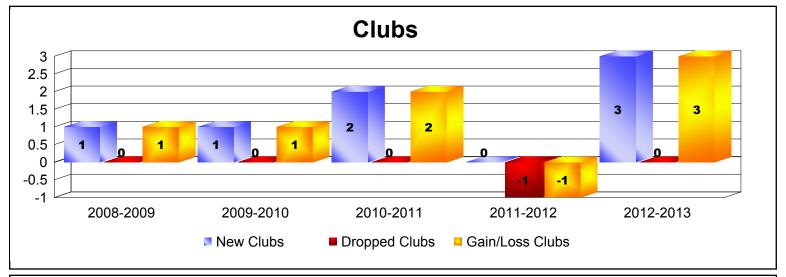
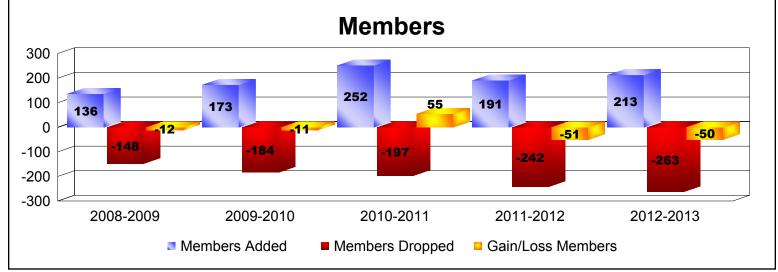
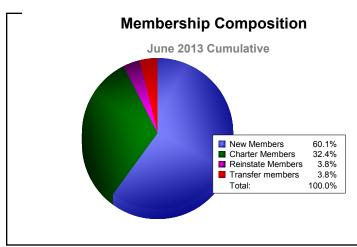
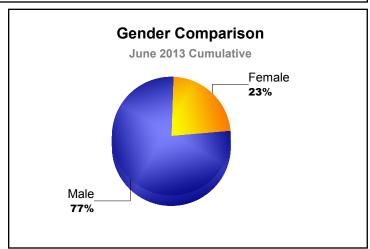
District 108IA2 As of June 2013 Cumulative

Year	New Clubs	Dropped Clubs	Gain/ Loss Clubs	New Members	Charter Members	Reinstate Members	Transfer Members	Total Member Added	Total Members Dropped	Gain/ Loss Members
2008-2009	1	0	1	92	25	3	16	136	-148	-12
2009-2010	1	0	1	121	26	6	20	173	-184	-11
2010-2011	2	0	2	177	47	5	23	252	-197	55
2011-2012	0	-1	-1	159	3	5	24	191	-242	-51
2012-2013	3	0	3	128	69	8	8	213	-263	-50
Average	1	0	1	135	34	5	18	193	-207	-14









MBR0065 Page 1 of 1 9/12/2013 11:17:07AM